

No Resilience Without Social Resilience:

Highlighting and Expanding on Environmental Justice in the SNEP Climate Leadership Exchange

Kyle Gray, Project Partner, Throwe Environmental

NEWEA 2021 Virtual Spring Meeting & Exhibit • June 9, 2021

Session 4: Social/Ecological System Resiliency—What Does It Mean For Water Resource Facilities?







Overview

- I. Introduction
- II. Wareham and the Climate Leadership Exchange
- III. Social Resilience
- IV. Key Findings & Takeaways
- V. Looking Ahead



I. Introduction

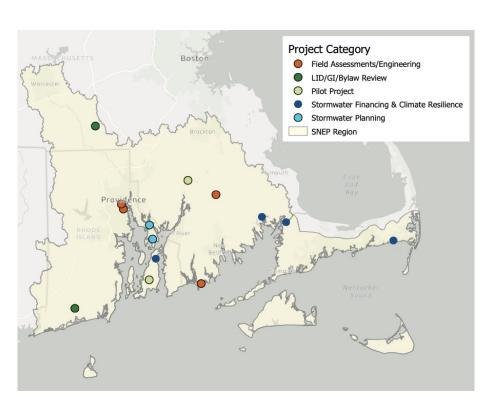


I. Introduction



Kyle Gray

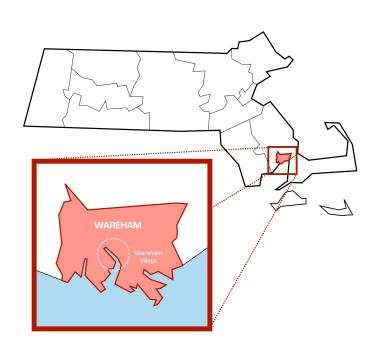
Project Partner Throwe Environmental kyle@throwe-environmental.com

















- 1. "Climate Leadership Exchange Webinar Series"
 - Virtual multi-session webinars
 - Key themes & case studies
 - Publicly available (<u>snepnetwork.org/past-webinars</u>)
- 2. "The Leadership Exchange Podcast"
 - Highlighted case studies & lessons learned
 - Publicly available (anchor.fm/snep-leadership-exchange)

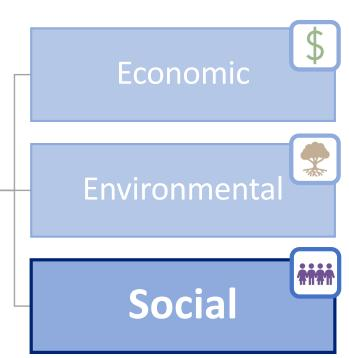




Key Themes

- Co-benefits of Green Infrastructure
- Comprehensive Climate Resilience
- 3. Waterfront Redevelopment
- Strategic Zoning & Smart Growth







III. Social Resilience



III. Social Resilience

- Stronger communities
- Adequate resources
- Focus on vulnerable/marginalized populations
- Inclusion of diverse voices and perspectives
- Genuine engagement and meaningful results



III. Social Resilience and Environmental Justice

- Recognizes determining factors (race, class, status)
- Targets direct political/policy links
- Addresses systemic problems
- Equitable benefits and burdens
- Genuine engagement and meaningful results





1. Social Resilience + Green Infrastructure

- Community should drive process
- Leverage social "co-benefits"
- Make funding mechanisms equitable

Social Resilience Spotlight:

Lancaster City, PA



Demographics:

- 38% Hispanic/Latino, 17% Black
- MHHI: \$43K; 24% poverty rate
- 35% other than English

Key Project Components:

- Porous recreation surfaces
- GI in low-income neighborhoods
- Walkability and beautification
- Public art pieces, property value increases, & private engagement



2. Climate Resilience = Social Resilience

- Secure community buy-in and ownership
- Elevate vulnerable populations
- Encourage and engage diverse voices

Social Resilience Spotlight:

New Bedford, MA



Demographics:

- 20% Hispanic/Latino, 7% Black
- MHHI: \$44K; 20% poverty rate
- 37% other than English

Key Project Components:

- Workforce development/job training programs
- NB Resilient + equity, empowerment, and character
- Resilience hubs



3. Socially Resilient Redevelopment

- Build and foster community consensus (especially with big groups!)
- Determine and focus on community needs
- Balance historic character and future vision

Social Resilience Spotlight:

Harborkeepers (East Boston)



Demographics:

- 25% Black, 20% Hispanic/Latino
- MHHI: \$66K; 19% poverty rate
- 40% other than English

Key Project Components:

- Diverse participation in Climate Ready Boston planning
- Emphasize case for personal action
- Real engagement, real impact



V. Looking Ahead



V. Looking Ahead

- Engage the "historically marginalized, overburdened, underserved, and living with the legacy of structural racism" (Admin. Regan)
- Directly engage more community-level leaders and organizations
- Explicitly seek out more EJ communities
 - Quantity and quality
 - For Exchange and case studies



V. Looking Ahead

- Encourage/incentivize meaningful engagement
- Lift up community-driven solutions
- Considering and recommending policies that promote
 EJ/social resilience principles
- Ask questions and keep learning
- Your thoughts?



Thank You!





Interested in future SNEP Network opportunities for EJ communities/organizations?

Contact me at <u>kyle@throwe-environmental.com</u> to learn more about the 2021 Call for Participants.